

Clare Rusbridge BVMS PhD DipECVN MRCVS
European and RCVS and European Specialist In Veterinary Neurology
Stone Lion Veterinary Centre
41 High Street,
Wimbledon,
London, SW19 5AU

Tel: +44 (0)208 946 4228 E-mail: neuro.vet@btinternet.com

Date: 18/11/2008

To whom it may concern:

This is to confirm that on the above date the magnetic resonance images (MRI) obtained on 21st October 2008 from the tricolour cavalier King Charles spaniel detailed below were reviewed

Trusties Zingaro Registration number NHSB 2409387

DOB: 10th July 2002

Sex: male

Microchip: 528140001272731

Owner: D A Schuller Kuyper

These images reveal:

Chiari-like malformation of the caudal skull YES

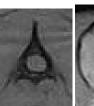
Syringomyelia in the cervical spinal cord NO

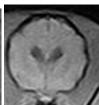
Central canal dilatation NO

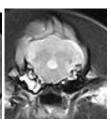
Ventricular dilatation MILD

Mucoid material in **RIGHT** tympanic bullae









Using the informal CKCS CM/SM classification the grade of A would be attributed to this individual.

Clare Rusbridge BVMS PhD DipECVN MRCVS RCVS and European Specialist In Veterinary Neurology

